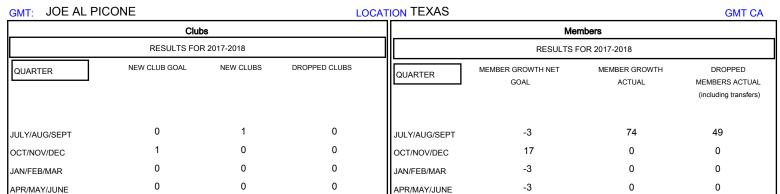
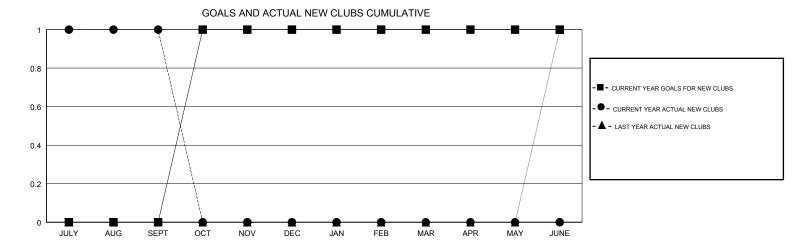


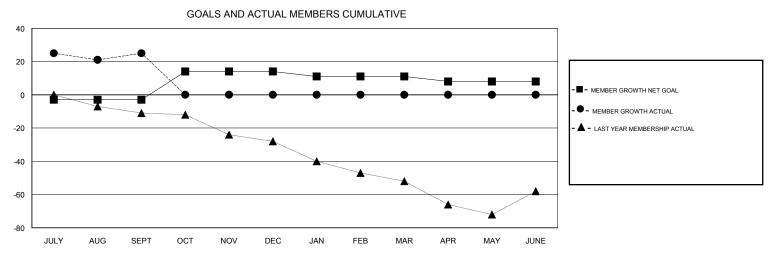
MONTHLY MEMBERSHIP PROGRESS REPORT

District 2 T3

Results as of: 09/30/2017







| DROPPED CLUBS: 0 | | 12 CLUBS OF 33 ADDED 1 OR MORE NEW MEMBERS | GENDER DISTRIBUTION MALE 448 (58.72%) FEMALE 315 (41.28%) | |
|------------------|----|---|---|-----|
| DROPPED MEMBERS | | | Women Percentage Fiscal Year Goal: 30% | |
| DECEASED | 3 | CLICK HERE FOR CUMULATIVE | TOTAL FAMILY UNIT MEMBERS | 108 |
| CLUB CANCELLED | 0 | MEMBERSHIP DATA | | 56 |
| OTHER | 46 | | FAMILY MEMBERS PAYING HALF DUES | |
| TOTAL | 49 | | | |